


Platform Planning Guide

6.6 and Later *Revision 1*



Contact Information

Go to the RSA corporate web site for regional Customer Support telephone and fax numbers: https://community.rsa.com/community/support.

Trademarks

RSA, the RSA Logo, RSA Archer, RSA Archer Logo, and Dell are either registered trademarks or trademarks of Dell Corporation ("Dell") in the United States and/or other countries. All other trademarks used herein are the property of their respective owners. For a list of RSA trademarks, go to https://www.dell.com/learn/us/en/uscorp1/terms-conditions/trademarks-us?s=corp#rsa.

License agreement

This software and the associated documentation are proprietary and confidential to Dell, are furnished under license, and may be used and copied only in accordance with the terms of such license and with the inclusion of the copyright notice below. This software and the documentation, and any copies thereof, may not be provided or otherwise made available to any other person.

No title to or ownership of the software or documentation or any intellectual property rights thereto is hereby transferred. Any unauthorized use or reproduction of this software and the documentation may be subject to civil and/or criminal liability.

This software is subject to change without notice and should not be construed as a commitment by Dell.

Third-party licenses

This product may include software developed by parties other than RSA. The text of the license agreements applicable to third-party software in this product may be viewed on RSA.com. By using this product, a user of this product agrees to be fully bound by terms of the license agreements.

Note on encryption technologies

This product may contain encryption technology. Many countries prohibit or restrict the use, import, or export of encryption technologies, and current use, import, and export regulations should be followed when using, importing or exporting this product.

For secure sites, Dell recommends that the software be installed onto encrypted storage for secure operations.

For customers in high security zones, Dell recommends that a full application sanitization and reinstallation from backup occur when sensitive or classified information is spilled.

Note on Section 508 Compliance

The RSA Archer® Suite is built on web technologies which can be used with assistive technologies, such as screen readers, magnifiers, and contrast tools. While these tools are not yet fully supported, RSA is committed to improving the experience of users of these technologies as part of our ongoing product road map for RSA Archer.

The RSA Archer Mobile App can be used with assistive technologies built into iOS. While there remain some gaps in support, RSA is committed to improving the experience of users of these technologies as part of our ongoing product road map for the RSA Archer Mobile App.

Distribution

Use, copying, and distribution of any Dell software described in this publication requires an applicable software license.

Dell believes the information in this publication is accurate as of its publication date. The information is subject to change without notice. Use of the software described herein does not ensure compliance with any laws, rules, or regulations, including privacy laws that apply to RSA's customer's businesses. Use of this software should not be a substitute for consultation with professional advisors, including legal advisors. No contractual obligations are formed by publication of these documents.

THE INFORMATION IN THIS PUBLICATION IS PROVIDED "AS IS." DELL INC. MAKES NO REPRESENTATIONS OR WARRANTIES OF ANY KIND WITH RESPECT TO THE INFORMATION IN THIS PUBLICATION, AND SPECIFICALLY DISCLAIMS IMPLIED WARRANTIES OF MERCHANTABILITY OR FITNESS FOR A PARTICULAR PURPOSE.

Copyright © 2010-2019 Dell Inc. or its subsidiaries. All Rights Reserved. October 2019

Contents

Revision History	
Preface	7
About This Guide	7
Support and Service	7
Other Resources	7
RSA Archer Documentation	8
Chapter 1: RSA Archer Suite Architecture Overvie	w10
Platform Architecture	10
Environment Options	11
Single Server Environment	12
Multiple Server Environment	12
High Availability Multiple Server Environment	14
System Complexity	15
Platform Server Considerations	16
Web Servers	16
Services Servers	17
Database Servers	18
Cloud and Hosting Support	19
Chapter 2: Sizing Guidelines	21
Very Small Single-Host Environment	21
Small Environment	23
Medium Environment	25
Large Environment	27
Very Large Environment	30
Offline Access Laptop	30
Disk Sizing	31
Audit Logging	31
Advanced Workflow (AWF)	33
Workflow Complexity	33

Deployment Size	33
Appendix A: Sizing Quick Reference Chart	36
Appendix B: Performance Maintenance	37
Before You Begin: Software Recommendations	37
Advanced Workflow Service Maintenance	38
Browser Choice	38
Caching Maintenance	38
Data Feeds	39
Databases	39
Database Encryption	40
External Vendor Interfaces	40
Reverse Proxy	40
Direct Mapping / Single Environment	42
Custom Web Forms	44
Two Separate Environments	45
Fast Response Time	48
File Attachments	48
High Availability	48
Instrumentation Service	50
Job Engine Service	50
Job Engine Service Tasks to Check for All Environments	51
Job Engine Service Tasks to Check for Very Small to Medium Environments	52
Job Engine Service Tasks to Check for Large and Very Large Environments	52
No Impact Factors	52
APIs	52
Inline Editing	53
IP Whitelist	53
Offline Access	53
Peak User Load	54
Transactional Density	54
Record Count	55
Relationship Visualization	55
RSA Archer Mobile	55
Virtualization	56

Platform Planning Guide

Performance Testing Guidelines	. 5
Use Case Design Best Practices	57

Revision History

Revision Number	Date	Revision Notes
1	October 2019	Added AWF-specific sizing recommendations. For more information, see <u>Advanced Workflow (AWF)</u> . Updated High Availability best practices. For more information, see High Availability.

Revision History 6

Preface

About This Guide	7
Support and Service	7
RSA Archer Documentation	8

About This Guide

Use this guide to plan your RSA Archer environment, encompassing platform and all solutions.

This document is intended for system administrators who are responsible for planning and installing the RSA Archer environment.

Support and Service

Customer Support Information	https://community.rsa.com/community/support
Customer Support E-mail	archersupport@rsa.com

Other Resources

Resource	Description	
RSA Archer Community on RSA Link	Our public forum, on the RSA Link Community platform, brings together customers, prospects, consultants, RSA Archer thought leaders, partners and analysts to talk about GRC as a practice, and includes product demos, GRC videos, white papers, blogs and more.	
	https://community.rsa.com/community/products/archer-grc	
RSA Archer Customer / Partner Community on RSA Link	Our private community, is a powerful governance, risk and compliance online network that promotes collaboration among RSA Archer customers, partners, industry analysts, and product experts. Engaging with the RSA Archer Community on RSA Link enables you to collaborate to solve problems, build best practices, establish peer connections and engage with RSA Archer thought leaders. https://community.rsa.com/community/products/archer-grc/archer-customer-partner-community	

Preface 7

Resource	Description
RSA Ready	RSA's Technology Partner Program is where third parties gain access to RSA Software in order to develop an interoperability and have it documented and certified. RSA Ready certifications are posted to an online community and supported by RSA Support. https://community.rsa.com/community/products/rsa-ready
	nttps://community.rsa.com/community/products/rsa-ready
RSA Exchange for RSA Archer	The RSA Exchange for RSA Archer offerings help you rapidly deploy adjacent or supporting risk business processes, quickly integrate new risk data sources, and implement administrative utilities to make the most out of their risk and compliance investment.
	link_gt_exchange (snippet) https://community.rsa.com/community/products/archer-grc/exchange

RSA Archer Documentation

You can access RSA Archer documentation on the Archer Customer/Partner Community on RSA Link at: https://community.rsa.com/community/products/archer-grc/archer-customer-partnercommunity/documentation.

The following table describes each document.

Document	Description
Release Notes	A list of issues fixed in the release, a list of issues known at the time of the release, and an overview of the new and updated features in the current release. Available in an Excel workbook.
Installation and Upgrade Guide	Instructions for installing the latest RSA Archer release, and upgrading from 5.x and 6.x to the latest release. Available in PDF format.
Online Documentation	Information for using RSA Archer including how to set up and maintain the Platform, how to use the Platform features, how to use the RESTful, Web and Content APIs, security configuration information, and how to install and use the solution use cases. Available from within the product in HTML5 format using context-sensitive links, as well as in a ZIP format for local installation. The Online Documentation is also available in full on the RSA Archer Community on RSA Link at: https://community.rsa.com/community/products/archer-grc/archer-customer-partnercommunity/documentation.

Preface 8

Document	Description
Archer Control Panel (ACP) Help	Information for using the RSA Archer Control Panel module to manage the internal settings of the Platform, such as license keys, global paths and settings. Available from within the ACP module and in a ZIP format for local installation.
Planning Guide	Information about how to plan for your new RSA Archer installation. This document is intended for system administrators who are responsible for installing and managing RSA Archer. Available in PDF format.
Qualified and Supported Environments	Information on the required software platforms for running RSA Archer. This document is available on the RSA Archer Community on RSA Link at:https://community.rsa.com/docs/DOC-102657.
Security Configuration Guide	Information about security configuration settings available in the RSA Archer Platform and security best practices for using those settings to help ensure secure operation of RSA Archer. Available in PDF format.

Preface 9

Chapter 1: RSA Archer Suite Architecture Overview

This chapter provides an introduction to the RSA Archer® Suite, information on how you can configure RSA Archer to your business needs, and other details necessary to plan your ideal environment.

For more information on how to use RSA Archer, see the RSA Archer Online Documentation. For specific details on how to install RSA Archer, see the *RSA Archer Platform Installation and Upgrade Guide*. For more information on the RSA Archer documentation set, see RSA Archer Documentation.

Platform Architecture	10
Environment Options	11
System Complexity	15
Platform Server Considerations	16
Cloud and Hosting Support	19

Platform Architecture

The RSA Archer Platform is composed of multiple components that you can deploy on either a single server or among a set of related servers. These components include:

- Web Application
- Instance Database
- File Repository
- Configuration Database
- Services

Web Application

The RSA Archer Platform uses a web-based user interface that runs on a Web Server. Manage the Web Application through an Application Pool using Microsoft® Internet Information Services (IIS).

Instance Database

An RSA Archer instance is a single setup that includes unique content in a database, the connection

to the database, the interface, and user credentials. For example, individual instances for each office location or region, or for development, test, and production environments.

With the purchase of each RSA Archer license, you receive permission to create a single environment for one production instance and two non-production instances.

Production instances contain live data that can be altered manually by users or through automated interactions.

File Repository

The File Repository serves many purposes for your RSA Archer configuration. For example, the File Repository provides storage for the following services:

- Attachments uploaded as content
- Temporary files, such as packages, exports
- Data feeds
- Charts created by reports and searches

Configuration Database

RSA Archer uses the Configuration Database to store data that is not instance specific; for example, client information and application information (including date and version).

Services

There are several services, listed with Microsoft Windows Services, that control various functions of RSA Archer. They control features such as configuration data, job engine, and advanced workflow.

For full list of services, see the RSA Archer Platform Installation and Upgrade Guide.

Environment Options

Environment refers to the way RSA Archer is generally configured. Configurations refer to the arrangement of hardware and software to support a specific environment.

Organizations deploy RSA Archer in a variety of configurations based on the expected user load, utilization, and availability requirements. As business needs evolve, you can adapt and scale the environment to meet the new demands.

This section explains the following three environment categories:

- Single server environment
- Multiple server environment
- High availability multiple server environment

Single Server Environment

A single server environment represents the simplest type of configuration to deploy and maintain. With a single server environment, all of the components exist on one server. RSA recommends using a single server environment for quickly deploying a basic configuration for demonstration, training, development, or testing purposes.

Multiple Server Environment

Multiple server environments offer a wide range of options for combining or isolating the various RSA Archer server components, thus providing numerous possibilities for flexibly scaling RSA Archer.

This section provides some examples of configurations. Due to the highly configurable nature of RSA Archer, it is unusual to see the same configuration more than once.

Before you start designing your configuration, here are a few tips to keep in mind:

- For enhanced security, RSA recommends reviewing the RSA Archer Security Configuration Guide for available options within a multiple server configuration.
- For production environments, RSA recommends hosting the Instance Database component separately on a dedicated server.
- All Web Servers require the RSA Archer Configuration service to be installed and enabled.
- The RSA Archer Advanced Workflow service runs on a Web Server.

Example 1: Simple Configuration

The following table shows an example of a multiple server configuration with two servers. All of the components, except for the database components, are on the same Web Server.

Web Server	Database Server
Web Application	Instance Database
RSA Archer Configuration service	Configuration Database

Web Server	Database Server
RSA Archer Advanced Workflow service	
Remaining services	

Example 2: Advanced Workflow Configuration

The following table shows an example of a multiple server configuration with four servers. The configuration has two Web Servers, one dedicated to RSA Archer Advanced Workflow service, a Services Server for the remaining services, and a Database Server for the database components.

Web Server	Web Server	Services Server	Database Server
Web Application	RSA Archer Advanced Workflow service	Remaining services	Instance Database
RSA Archer Configuration service	RSA Archer Configuration service		Configuration Database

Example 3: Alternative Advanced Workflow Configuration

The following table shows an example of a multiple server configuration with three servers. This configuration has one of each type of server: Services Server, Web Server, and Database Server. The Services Server hosts the services components. The Web Server hosts the Web Application, and RSA Archer Advanced Workflow. The Database Server hosts the database components.

Web Server	Services Server	Database Server
Web Application	Remaining services	Instance Database
RSA Archer Configuration service		Configuration Database
RSA Archer Advanced Workflow service		

High Availability Multiple Server Environment

High Availability systems provide consistent continuous operation for long periods of time. Accomplish this with RSA Archer by providing redundant servers that take over main operations when another server fails.

For high availability environments, RSA recommends the following minimum number of servers:

- 2 Web Servers
- 2 Services Servers
- 2 Database Servers
- Cache Server

The RSA Archer Advanced Workflow service can utilize its own dedicated server or be installed on both the Web Servers or the Services Servers. The final component in a high availability environment is a load balancer to act as a reverse proxy and distribute network or application traffic across a number of servers.

The following table shows an example of a high availability multiple server configuration. Each of the servers described here are duplicated to allow for high availability.

Web Server	Services Server	Database Server	Cache Server
Web Application	Remaining services	Instance Database	
RSA Archer Configuration service		Configuration Database	
RSA Archer Advanced Workflow service			

Web Server	Services Server	Database Server	Cache Server
For third-party caching applications, do the following:			Third-party caching application
• If ScaleOut StateServer is selected, the ScaleOut StateServer client is required.			
• If Redis is selected, no client is required.			

To improve availability in the event of a database failure, RSA Archer supports a number of high availability options, such as failover clustering, availability groups, database mirroring, log shipping, and replication. For more information on high availability options, see the following article from MSDN: http://msdn.microsoft.com/en-us/library/ms190202.aspx.

System Complexity

The size of your RSA Archer environment depends upon the complexity of your system. Size your system resources appropriately to get the most out of RSA Archer.

To determine the size of your environment:

- 1. Determine your largest factor from the following:
 - Number of concurrent users
 - Content records
 - Number of significant data feeds
 - Number of applications enabled for Advanced Workflow
- 2. Use the following chart to find your environment size.

Environment Size	Number of Concurrent Users	Content Records	Number of Significant Data Feeds	Number of Applications Enabled for Advanced Workflow
Small	Up to 100	Less than 100,000	1 to 2	1 to 4

Environment Size	Number of Concurrent Users	Content Records	Number of Significant Data Feeds	Number of Applications Enabled for Advanced Workflow
Medium	100 to 250	100,000 to 250,000	3 to 5	5 to 9
Large	250 to 750	250,000 to 750,000	6 to 9	10 to 20
Very Large	More than 750	More than 750,000	10 or more	20 or more

Important: If you plan to use the Advanced Workflow feature, use the feature-specific sizing guidelines in Advanced Workflow (AWF). If your deployment meets the criteria of a very large deployment for any of the categories, contact your RSA sales representative for additional hardware sizing assistance.

API

The Web Services API, RESTful API, and Content API have minimal impact on server performance. APIs run on the same Web Severs that end users interact with. No additional hardware allocation is necessary.

Platform Server Considerations

RSA recommends planning for these servers as part of your platform environment:

- Web Servers
- Services Servers
- Database Servers

Web Servers

The Web Server hosts the Web Application and RSA Archer Configuration service. A configuration can have multiple Web Servers depending upon the environment complexity.

When planning your configuration, be aware of the following:

- Know your system's complexity, specifically the number of concurrent users, the activities of
 those users, and the amount of data stored in RSA Archer. To determine your system's
 complexity, see System Complexity.
- The Web Server should have a RAID5 or RAID10 array spanning four or more 10K or 15K RPM spindles, or an attachment to a storage area network (SAN) logical unit number (LUN).
- Multiple Web Servers require a network share that is accessible to all Web and Services Servers
 to store keyword search indexes, document repository, and appearance files. For security
 purposes, RSA recommends that the network share be hosted on a dedicated file server outside of
 a Web or Services Server.
- HTTP compression is enabled by default. If using a load balancer, RSA recommends disabling HTTP compression from the Web Servers and configuring HTTP compression to occur on the load balancer.
- More information is available on setting up Web Servers, see "Preparing RSA Archer for Installation" in the RSA Archer Platform Installation and Upgrade Guideon the RSA Archer Community on RSA Link.
- Recommendations on disk sizing are available; see Disk Sizing.
- For third-party caching applications, do the following:
 - If ScaleOut StateServer is selected, the ScaleOut StateServer client is required.
 - If Redis is selected, no client is required.

Services Servers

The Services Server hosts many of the services required to run RSA Archer. A configuration can have multiple Services Servers depending upon the environment complexity.

When planning the configuration of the Services Server, consider the frequency, scope, and volume of the following:

- Data Feeds
- Transactions involving creation and deletion of both Content and Metadata
- Notifications
- Calculations
- Packages
- Advanced Workflow
- Search Indexes
- LDAP Synchronization
- Offline Access Synchronization
- Other asynchronous Job Engine activities

If the environment heavily uses services or shared storage, RSA recommends dedicating more than one Services Server.

Note: For third-party caching applications, do the following:

- If ScaleOut StateServer is selected, the ScaleOut StateServer client is required.
- If Redis is selected, no client is required.

Database Servers

The Database Server stores database information, such as the Instance Database and the File Repository, for RSA Archer. A configuration can have multiple Database Servers depending upon the environment complexity.

When planning the configuration of the Database Server, RSA recommends the following:

 Separate volumes to store SQL Server data, SQL Server Log, and TempDB components because SQL Server produces one writer thread for each physical disk. While it is preferable to also use separate spindle sets for each of these storage volumes, the separate writer thread improves performance even though these components are on the same spindle set.

Note: Create completely separate disks to allow SQL servers to produce multiple threads.

- RAID10 arrays with at least separate 15K RPM spindles, solid state drives (SSD), or SSD-cached drives (for example, EMC FAST Cache) for the SQL data, SQL log, and TempDB components.
- 64-bit versions of Windows[®] Server and SQL Server. The 64-bit editions access up to 2 TB locally and use that memory penalty-free for any operation chosen by the Database Management System. Even on servers with less memory (for example, 8 GB), the 64-bit editions provide access to all memory instead of just a portion.

Cloud and Hosting Support

RSA Archer supports hosting in Microsoft Azure[®] and Amazon Web Services[®] (AWS) cloud environments. This section provides information to assess and plan for an installation using cloud environments.

When using Cloud vendors, RSA only supports using virtual machines to run your RSA Archer environment.

Use the same process for a cloud or hosted environment as outlined in system complexity to determine your environment size. Choose a product from your cloud provider that most closely matches your configuration requirements.

For example, consider the specifications for a small environment. As of this publication, the details in this table are accurate based on current vendor specifications.

Element	Small Environment	AWS (m4.xlarge)	Azure (Standard_ DS3 package)
Processor	Four cores	Four cores	Four cores
Memory	16 GB	16 GB	14 GB
Disk Space	50 GB HDD	100 GB SSD (Using Elastic Block Store)	100 GB HDD

Note: This table describes hardware requirements only. To understand all requirements for your configuration, see Sizing Guidelines.

There are some factors to consider when preparing your cloud based configuration:

- Input/Output per second (IOPS) directly affects your RSA Archer performance. If you find your performance is slow, consider choosing a vendor product with more IOPS per disk.
- Communication between your on-premises systems and your cloud vendor is key. Contact your vendor to select a method that works best for your environment.

For more information about the different vendor products offered, review the Azure and AWS documentation:

- For Azure, see https://docs.microsoft.com/en-us/azure/.
- For AWS, see https://aws.amazon.com/.

Chapter 2: Sizing Guidelines

This chapter describes minimum hardware recommendations based on the size of your RSA Archer environment. Choose the configuration that suits your environment best. For more details on determining your environment size based upon the complexity of your environment, see System Complexity.

Important: These sizing metrics are derived based on performance tests conducted in the RSA lab environment. Results may vary based on your environment setup and configuration. If you plan to use the Advanced Workflow feature, use the feature-specific sizing guidelines in Advanced Workflow (AWF) instead of the general environment guidelines in the following sections.

Very Small Single-Host Environment	.21
Small Environment	23
Medium Environment	25
Large Environment	. 27
Very Large Environment	30
Offline Access Laptop	30
Disk Sizing	. 31
Audit Logging	.31
Advanced Workflow (AWF)	33

Very Small Single-Host Environment

A very small single-host environment is suitable for organizations with the following complexity factors:

- Up to ten concurrent users.
- One RSA Archer instance.
- Does not require a high-performance or high-availability solution.
- Have fewer than 75,000 content records.
- 10,000 or fewer new content records added per year.

In this configuration, the Web, Services, and Database Servers exist on the same server. This environment is suitable for development work, basic functionality testing, or demonstration purposes. For a light-duty production environment, RSA recommends implementing a separate Database Server, as described in Small Environment.

The recommended system requirements can vary based on the number of concurrent users and the amount of data stored in RSA Archer database.

The following table lists the minimum requirements for various hardware and software elements.

Element	Requirements
Processor	Two total processor cores Recommended: Four total processor cores Note: Hyper-threading technology does not count as two cores.
Operating System	Microsoft Windows Server 2012 R2 or 2016
Memory	8 GB RAM Recommended: 16 GB RAM
Disk Space	100 GB Recommended: 200 GB
Network Interface	1 Gbps Recommended: 10 Gbps
Video	SVGA compatible (1280x1024) (for installer and RSA Archer Control Panel)
DB Version	Microsoft SQL Server 2016 SP 1 (64-bit) or 2016 Enterprise Edition (64-bit) or 2017 (64-bit)
Dedicated System	No
Disk File System	Formatted to NTFS
SQL Server Mixed Mode Authentication	Mixed mode enabled Administrator account
SQL Server Memory Settings	One-half to two-thirds of system memory
Data Files (SQL)	If possible, install the SQL Server data files on spindle sets separate from the Operating System

Element	Requirements
Other Requirements	Administrator-level account
Required Services	Microsoft SQL Server Microsoft SQL Agent (to run the recommended scripts)

Small Environment

A small environment is suitable for organizations with the following complexity factors:

- Up to 100 concurrent users.
- Fewer than 100,000 content records.
- 10,000 or fewer new content records added per year.
- Up to two significant data feeds per day.
- Up to four applications with simple Advanced Workflow processes enabled.

For a small environment, RSA recommends one Database Server and one combined Web and Services Server.

Database Server (1)	Web and Services Server (1)
Instance Database	Web Application
Configuration Database	RSA Archer Configuration
	RSA Archer Advanced Workflow service
	Remaining services

Database Server

The following table lists the minimum required hardware and software elements to build a Database Server for a small environment.

Element	Requirements
Processor	At least four total processor cores (Hyper-threading technology does not count as two cores)
Operating System	Microsoft Windows Server 2012 R2 or 2016

Element	Requirements
Memory	16 GB RAM
DB Version	Microsoft SQL Server 2016 with the latest available SP (64-bit) or 2016 Enterprise Edition (64-bit) or 2017 (64-bit)
Disk	50 GB (Instance Database)
Space	2 GB (Configuration Database)
Disks	15K spindles are the minimum for the DB tier, though RSA strongly recommends using a SAN with SSDs, either as regular disks, caching (for example, EMC FAST Cache), or for automated tiering. Distinct spindles for data, transaction logs, and tempdb are required if SSDs are not available.
Network Interface	Required: 1 Gbps
	Recommended: 10 Gbps

Important: For High Availability configurations, use a load balancer to route traffic equally between available web servers. A SQL Cluster with two database servers is recommended for database fault tolerance.

Combined Web and Services Server

The following table lists the minimum required hardware and software elements to build a combined Web and Services Server for a small environment. In this configuration, it is assumed that the Web Application and all RSA Archer services run on the same server.

Element	Requirements
Processor	At least 4 total processor cores (Hyper-threading technology does not count as two cores)
Operating System	Microsoft Windows Server 2012 R2 or 2016
Memory	16 GB RAM
Disk Space	50 GB
Network Interface	1 Gbps

Important: For High Availability configurations, use a load balancer to route traffic equally between available web servers. A SQL Cluster with two database servers is recommended for database fault tolerance.

Medium Environment

A medium environment is suitable for organizations with the following complexity factors:

- Up to 250 concurrent users.
- Fewer than 250,000 content records.
- 20,000 or fewer new content records added per year.
- Up to five significant data feeds per day.
- Up to nine applications with semi-complex Advanced Workflow processes enabled.

For a medium environment, RSA recommends one Database Server, two Web Servers, and one Services Server.

Database Server (1)	Web Server (2)	Services Server (1)
Instance Database	Web Application RSA Archer Advanced Workflow service	Remaining services
Configuration Database	RSA Archer Configuration service	

Database Server

The following table lists the minimum required hardware and software elements to build a Database Server for a medium environment.

Element	Requirements
Processor	At least eight total processor cores (Hyper-threading technology does not count as two cores)
Operating System	Microsoft Windows Server 2012 R2 or 2016
Memory	48 GB RAM
DB Version	Microsoft SQL Server 2016 with the latest available SP (64-bit) or 2016 Enterprise Edition (64-bit) or 2017 (64-bit)

Element	Requirements
Disk Space	250 GB (Instance Database) 2 GB (Configuration Database)
Disks	15K spindles should be the minimum for the DB tier, though RSA recommends using a SAN with SSDs, either as regular disks, caching (for example, EMC FAST Cache), or for automated tiering. If SSDs are not available, distinct spindles for data, transaction logs, and tempdb are necessary.
Network Interface	Required: 1 Gbps Recommended: 10 Gbps

Important: For High Availability configurations, use a load balancer to route traffic equally between available web servers. A SQL Cluster with two database servers is recommended for database fault tolerance.

Web Server

The following table lists the minimum required hardware and software elements to build the two Web Servers for a medium environment.

RSA recommends running the Web Application and Advanced Workflow services together on both Web Servers and using a load balancer to route traffic equally between the servers.

Element	Requirements
Processor	At least four total processor cores (Hyper-threading technology does not count as two cores)
Operating System	Microsoft Windows Server 2012 R2 or 2016
Memory	16 GB RAM
Disk Space	50 GB
Network Interface	1 Gbps

Services Servers

The following table lists the minimum required hardware and software elements to build a Services Server for a medium environment.

Element	Requirements
Processor	At least four total processor cores (note that Hyper threading technology does not count as two cores)
Operating System	Microsoft Windows Server 2012 R2 or 2016
Memory	16 GB RAM
Disk Space	50 GB
Network Interface	1 Gbps

Large Environment

A large environment is suitable for organizations with the following complexity factors:

- Up to 750 concurrent users.
- Fewer than 750,000 content records.
- 50,000 or fewer new content records added per year.
- Up to nine significant data feeds per day.
- Up to 20 applications with complex Advanced Workflow processes enabled.

For a large environment, RSA recommends four Web Servers running Web Application (IIS) and Advanced Workflow services, two Services Servers, one Database Server, and one or more Cache Servers.

Cache Server (1)	Web Servers (4)	Services Servers (2)	Database Server (1)
	Web Application RSA Archer Advanced Workflow service	Remaining services	Instance Database
	RSA Archer Configuration service		Configuration Database

Cache Server (1)	Web Servers (4)	Services Servers (2)	Database Server (1)
Third-party caching application	• If ScaleOut StateServer is selected, the ScaleOut StateServer client is required.	• If ScaleOut StateServer is selected, the ScaleOut StateServer client is required.	
	• If Redis is selected, no client is required.	• If Redis is selected, no client is required.	

Database Server

The following table lists the minimum required hardware and software elements to build a Database Server for a large environment.

Element	Requirements
Processor	At least 16 total processor cores (Hyper-threading technology does not count as two cores)
Operating System	Microsoft Windows Server 2012 R2 or 2016
Memory	96 GB RAM
DB Version	Microsoft SQL Server 2016 with the latest available SP (64-bit) or 2016 Enterprise Edition (64-bit) or 2017 (64-bit)
Disk Space	1 TB (for 600K to 750K content records) 800 GB (for 400K to 600K content records) 600 GB (for 250K to 400K content records) 2 GB (Configuration Database)
Disks	15K spindles should be the minimum for the DB tier, though RSA strongly recommends using a SAN with SSDs, either as regular disks, caching (for example, EMC FAST Cache), or for automated tiering. Distinct spindles for data, transaction logs, and tempdb are a necessity if SSDs are not available.
Network Interface	Required: 1 Gbps Recommended: 10 Gbps

Important: For High Availability configurations, use a load balancer to route traffic equally between available web servers. A SQL Cluster with two database servers is recommended for database fault tolerance. You can use multiple cache servers to handle failover and high availability.

Web Servers

The following table lists the minimum required hardware and software elements to build the four Web Servers for a large environment. RSA recommends running the Web Application and Advanced Workflow services together on all four Web Servers and using a load balancer to route traffic equally between the servers.

Element	Requirements
Processor	At least eight total processor cores (Hyper-threading technology does not count as two cores)
Operating System	Microsoft Windows Server 2012 R2 or 2016
Memory	24 GB RAM
Disk Space	50 GB
Network Interface	1 Gbps

Services Servers

The following table lists the minimum required hardware and software elements to build a Services Server for a large environment.

Element	Requirements
Processor	At least 8 total processor cores (Hyper-threading technology does not count as two cores)
Operating System	Microsoft Windows Server 2012 R2 or 2016
Memory	24 GB RAM
Disk Space	50 GB
Network Interface	1 Gbps

Cache Servers

See the documentation from ScaleOut StateServer or Redis for large environments requirements.

Very Large Environment

A very large environment is suitable for organizations with the following complexity factors:

- 750 concurrent users.
- 750,000 content records.
- Nine significant data feeds per day.
- More than 20 applications with Advanced Workflow processes enabled.

Contact your RSA sales representative for very large environment recommendations.

Offline Access Laptop

There are occasions where users, such as Auditors, need access to RSA Archer while disconnected from the primary network. The Archer Offline Access feature allows these users to accomplish their tasks without disrupting day to day business.

Offline Access roughly parallels the architecture of RSA Archer itself and requires a relatively robust machine. At a minimum, the system assumes there are less than 1,000 content records in the environment. If the number of content records in your environment is larger, the system requirements are proportionally higher.

The following table lists the minimum recommended specifications for various hardware and software components.

Element	Requirements
Processor	At least two total processor cores (Hyper-threading technology does not count as two cores)
Operating System	Microsoft Windows [®] 10, 64-Bit
Memory	Minimum of 6 GB RAM
Disk Space	Required: 50 GB Recommended: 100 GB
Network Interface	1 Gbps
Video	SVGA compatible (1280x1024) (for installer and RSA Archer Control Panel)
Dedicated System	No

Element	Requirements
Disk File System	Formatted to NTFS
Other Requirements	Administrator-level account

Disk Sizing

The following table provides general disk space sizing guidelines for all environment sizes.

Files Stored	Typical Size	High-Usage Size	Typical Expected Annual Growth
Appearance files	1 to 20 MB	60 MB	Zero to little
Search indexes	100 MB to 1 GB	4 GB	500 MB
Document repository	500 MB to 10 GB	10 to 50 GB	Varies greatly
Database (data files only)	5 to 25 GB	150 GB	Less than 25 GB
Database (with full recovery logging)	40 to 100 GB	400 GB	Varies greatly

Actual disk usage requirements vary depending upon your specific needs. In particular, the amount of space required by the File Repository is dependent upon an individual usage scenario. For example, a customer who uses large media files (such as high resolution photos) requires more disk space than a customer whose data content is mostly simple text.

With larger and more numerous files, the limitations of a slow disk subsystem becomes more apparent and can create a performance bottleneck.

RSA Archer can be negatively impacted if any file storage area runs out of space.

Audit Logging

Audit Logging allows deep analysis and monitoring of activity within RSA Archer and thus each user transaction generates multiple log items. This feature affects the environment sizing due to increased traffic over a TCP/IP or UDP port. The final destination for this traffic is a monitoring tool, such as RSA NetWitness.

The following table provides an estimate for the number of items logged based on typical user activity. The numbers are based on a single user.

Type of Transaction	Approximate Number of Monitoring Tool Entries
Data Feed / Data Import	4 times the number of items in source file
Logging into default workplace	240
Switching workplace	150
Display All	35
Advanced Search	40
View or Edit a Record	50
Lookup and Add a Cross Reference	55
Apply/Save	95
Delete a Record	60
Execute a Search or Report	25
Modify Report	10
Save Report	55
Export Report	40
Print Record	15
Access Quick Links	35
Administrative Functions	50-60*

^{*}Average. Creating a simple questionnaire has a log entry rate of about 500, but most administrative functions are much smaller. Since few users typically perform administrative functions, their impact is limited.

Audit Logging can potentially generate a large amount of network traffic between the servers and the monitoring tool. Depending on retention policies, additional disk space for storing log data can be required. Consult the sizing documentation for the chosen monitoring tool to predict this storage requirement based on an analysis of expected activities. For example, RSA NetWitness requires between 0.5 kb and 2 kb storage for each syslog message.

Audit Logging has no impact on the Database Server, but increases CPU utilization on the Web and Services Servers. In a large environment with hundreds of concurrent users, CPU utilization could double. If Audit Logging is required for a deployment, factor this into the hardware design and acquire additional cores to ensure performance is acceptable. If the increased CPU usage does not cause contention (for example, when adequate cores are available), end-user page load times are not impacted.

Advanced Workflow (AWF)

The AWF feature manages the lifecycle of records in specific types of applications or questionnaires by visually modeling your business process and connecting steps in that process to actions in RSA Archer. The following sections provide performance notes and deployment size recommendations according to the number and complexity of AWF scenarios in your deployment.

Workflow Complexity

When planning your RSA Archer deployment, evaluate the complexity of your AWF scenarios according the guidelines in the following table.

Complexity	Standard Nodes	Send Notification Nodes
Simple	5-10	0
Semi-Complex	10-30	1-2
Complex	30+	2+

Deployment Size

The following table provides deployment size recommendations based on the number and complexity of AWF scenarios in your deployment. Set up your environment according to the sample hardware configuration and performance notes for the recommended deployment size.

Size	Number of Scenarios	Complexity
Small Deployment	1-4	Simple
Medium Deployment	5-9	Semi-Complex
Large Deployment	10-20	Complex

Important: If your deployment exceeds the criteria of a large deployment for any of the categories, contact your RSA sales representative for additional hardware sizing assistance.

Small Deployment

Hardware Configuration

Server Type	Quantity	CPUs	Memory
Web Server	1	4	16GB
Database Server	1	4	16GB

Performance Analysis Notes

- Data imports of up to 1000 new records to applications with simple workflow typically do not over-utilize hardware resources or cause errors.
- Data imports of up to 10,000 new records to applications with semi-complex workflow typically utilize moderate Web Server CPU resources, and sometimes cause errors.
- Data imports of any size for applications with complex workflow typically utilize near-maximum Web Server CPU resources, and frequently cause errors.
- This environment supports the creation of up to 17 new records per minute for applications with simple workflow. Further increasing the rate of record creation typically results in longer content save times.

Medium Deployment

Hardware Configuration

Server Type	Quantity	CPUs	Memory
Web Server (runs IIS and AWF services)	2 (load balanced)	4	16GB
Services Server	1	4	16GB
Database Server	1	8	48GB

Performance Analysis Notes

- Data imports of up to 1000 new records to an application with simple or semi-complex workflow typically do not over-utilize hardware resources, and rarely cause errors.
- Data imports of up to 10,000 new records for an applications with semi-complex workflow typically utilize moderate hardware resources, and rarely cause errors.

• This environment supports the creation of up to 133 new records per minute for applications with simple workflow. Further increasing the rate of record creation typically results in longer content save times.

Large Deployment

Hardware Configuration

Server Type	Quantity	CPUs	Memory
Web Server (runs IIS and AWF services)	4 (load balanced)	8	24GB
Services Server	2	8	24GB
Database Server	1	16	96GB

Performance Analysis Notes

- Data imports of any size to applications with workflow of any complexity typically do not overutilize hardware resources or cause errors.
- This environment supports the creation of up to 300 new records per minute for applications with simple workflow. Further increasing the rate of record creation typically results in longer content save times.

Appendix A: Sizing Quick Reference Chart

Size	Content Records	Concurrent Users	Description	Element
Very Small Single-Host Environment	Up to 75,000	Up to 10	Web, Services, and Database Servers all on the same server.	2 CPU/vCPU8 GB RAM
Small Environment	Up to 100,000	Up to 100	Combined Web and Services Server with a separate Database Server.	For all servers: • 8 CPU/vCPU • 24 GB RAM
Medium Environment	Up to 250,000	Up to 250	Two Web Servers, one for Advanced Workflow and one for Web Application, one Services Server, and one Database Server.	For Web and Services Servers: • 8 CPU/vCPU • 24 GB RAM For Database Servers: • 8 CPU/vCPU • 48 GB RAM
Large Environment	Up to 750,000	Up to 750	Four Web Servers running Web Application (IIS) and Advanced Workflow services, two Services Servers, and one Database Server.	For Web and Services Servers: • 8 CPU/vCPU • 24 GB RAM For Database Servers: • 16 CPU/vCPU • 96 GB RAM
Very Large Environment	More than 750,000	More than 750	Contact your RSA sales representative for very large environment recommendations.	
Offline Access Laptop	Up to 1,000	1	Standalone computer that can manual sync with RSA Archer for offline use.	2 CPU/vCPU 6 GB RAM

Appendix B: Performance Maintenance

The default RSA Archer configuration provides optimal performance for most organizations. However, deployment, user, and administration factors can influence overall performance over time. Regular maintenance ensures continued and reliable performance of your RSA Archer environment.

This section provides a high-level overview of factors that impact RSA Archer system performance, and suggestions for making adjustments to get better performance from your RSA Archer environment.

Note: System administrators responsible for RSA Archer performance maintenance must have knowledge of Microsoft Internet Information Services, Microsoft SQL Server, Windows Servers, and have appropriate permissions to the infrastructure.

Before You Begin: Software Recommendations

Software recommendations vary based on the number of concurrent users and the amount of data stored in RSA Archer. RSA recommends using a configuration that supports your environment's peak usage levels. For a complete list of configuration recommendations and characteristics, see Architecture Overview.

Before beginning any performance maintenance, review the minimum required software elements for each area within your RSA Archer configuration. For a complete list, see "RSA Archer Qualified and Supported Environments" in the RSA Archer Online Documentation.

Area	Recommended Software
Operating System	Microsoft Windows Server 2012 R2 or 2016 Standard or Datacenter editions.
Database Server	Microsoft SQL Server 2016 SP 1 (64-bit) or 2016 Enterprise Edition (64-bit) or 2017 (64-bit) SQL Express [®] is not supported.
Web Server	Microsoft Internet Information Services (included in Microsoft Windows Server 2012 R2 or 2016)
	Microsoft Office [®] 2010 or 2013 Filter Packs [®] (to enable indexing of MS Office files) Requires Microsoft Filter Pack 2.0 or later.
	Microsoft .NET Framework 4.7.2

Area	Recommended Software
Services Server	Microsoft Sync Framework [®] 2.1 (for offline access)
Offline Access	Microsoft Sync Framework 2.1
	Use a sizing heap of 32 GB to 48 GB.

Advanced Workflow Service Maintenance

The Advanced Workflow service administers the RSA Archer Advanced Workflow feature, and must run constantly in environments that use workflows.

Tables within the RSA Archer Instance Database support Advanced Workflow functionality. These tables contain metadata about workflow processes, and transactional details about enrolled content. Some of these tables accumulate large amounts of data, depending upon Advanced Workflow activity, and purge automatically after 30 days. Administrators can change the Advanced Workflow data retention period.

Initiating data feed or data import actions for applications enabled for Advanced Workflow can cause the Advanced Workflow transaction tables to rapidly accumulate data. In these cases, disable the target application's Advanced Workflow process before a bulk data action, and re-enable it upon completion.

Browser Choice

The RSA Archer Platform uses a web-based user interface that users access through a web browser.

RSA recommends using Internet Explorer 11 for optimal function of the Web Application.

For more information on which browsers are supported for each version of RSA Archer, see the *RSA Archer Qualified Supported Environments*, available on the RSA Archer Community on RSA Link: https://community.rsa.com/community/products/archer-grc/archer-customer-partnercommunity/documentation.

Caching Maintenance

Caching places frequently used data into high performance storage making it easier to access.

Large and Very Large environments that experience heavy Database Server traffic can benefit from implementing caching. Data caching software reduces Database Server traffic by reusing commonly-requested datasets. Data caching also reduces the need for higher-end hardware for the Database Server.

For more information on Large and Very Large environments, see Large Environment and Very Large Environment.

Data Feeds

Data feeds allow you to build dynamic integrations with external enterprise systems and files, which run automatically on an on-going schedule.

RSA recommends dedicating a server to the RSA Archer Job Engine service under either of the following conditions:

- Execution of eight or more significant data feeds on a frequent basis.
- Data feeds process more than 50,000 records a day.

Match this server to the configuration of a Web Server without the requirement to respond to web requests from users.

Databases

Proper Microsoft SQL Server maintenance and configuration settings are crucial. As data volume grows, an improperly configured or neglected Database Server can negatively impact the overall performance of RSA Archer.

RSA recommends the following best practices for SQL Server maintenance within the SQL Server Management tool:

- Run a currently supported version of SQL Server with the most recent service pack from Microsoft. To determine if your software is current, see Before You Begin: Software Recommendations.
- Set Max Degree of Parallelism to 1. This is generally applicable to a Database Server dedicated to RSA Archer.
- Configure the Database Server for one tempdb data file per physical CPU core, up to a maximum of eight tempdb data files.
- Set regular processes to back up both the Instance Database and the Configuration Database.
- Set regular processes to rebuild the Instance Database's indexes and update statistics.
- Implement regular processes to manage the transaction log properly when the recovery model for the Instance Database is not set to Simple.
- Set Auto Shrink for the Instance Database to False.
- Set Autogrowth to absolute amounts instead of percentages. This setting exists for data and log files in both the Instance Database and the temporary database.

Database Encryption

Database encryption uses an algorithm to transform data stored in a database into cipher text that is incomprehensible without decryption. Database encryption protects information stored in a database from being accessed by individuals with potentially malicious intentions.

Encrypt the database using one of the following methods:

- Microsoft Encrypting File System (EFS)
- Transparent Data Encryption (TDE)

The additional overhead of encrypting the database causes a 5 to 30 percent loss of RSA Archer performance. Generally, the overhead associated with TDE is less than with EFS. RSA recommends upgrading to processors with higher clock speeds, more cores, and sufficiently fast disks.

External Vendor Interfaces

Third party vendors use an external vendor interface to RSA Archer to import data into a customer's environment, which open using one of the following methods:

- Reverse Proxy
- Direct Mapping / Single Environment
- Custom Web Forms
- Two Separate Environments

Each method has distinct advantages and disadvantages.

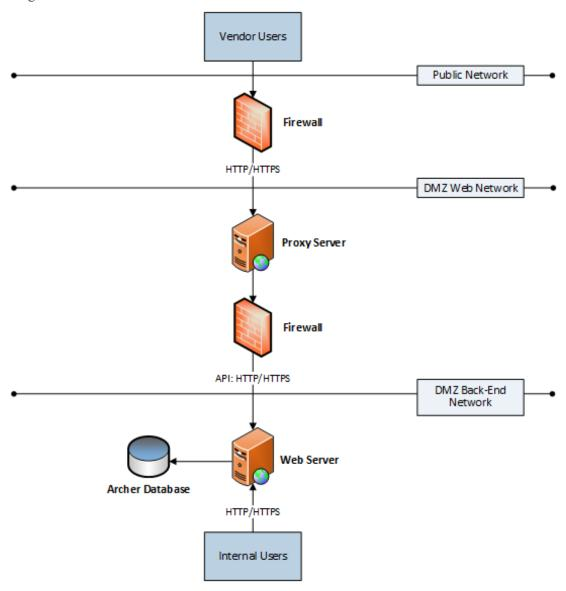
For preventative maintenance, RSA recommends implementing the reverse proxy option because it provides the cleanest, least complicated solution, and requires only HTTP/HTTPS traffic to traverse the firewall.

Reverse Proxy

A reverse proxy server sits behind the firewall in a private network and directs client requests to the appropriate back end server. The reverse proxy method provides an external interface for users outside the trusted network, and ensures the smooth flow of network traffic between clients and servers.

Advantages	Disadvantages
 Lightweight Does not allow direct access to RSA Archer servers 	• Requires a firewall rule for HTTP/HTTPS traffic to pass from the external proxy server to the inside server
 Benefits from all flexibility and features present in RSA Archer Integrated access control and authentication mechanisms 	 May require some further security configuration changes if using Single Sign- On

The proxy then routes those requests to the internal server environment as shown in the following diagram.

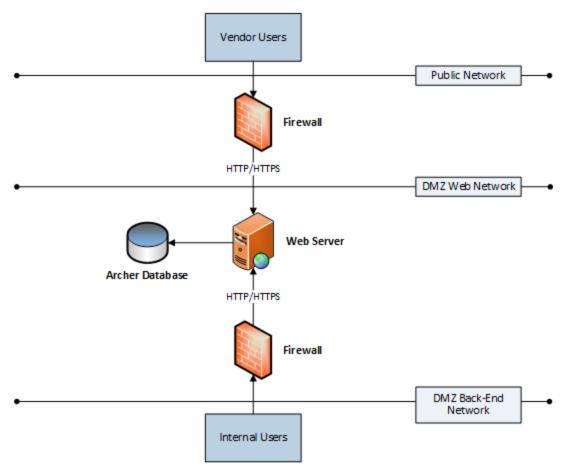


Direct Mapping / Single Environment

The direct mapping/single environment method configures RSA Archer to be accessible to both external and internal users, either in an internal, trusted environment, or in the Demilitarized Zone (DMZ).

Advantages	Disadvantages
 Lightweight Better availability, since establishing an HA environment applies to all users, regardless of source 	Security concerns because vendors have direct access to environment
 Benefits from all flexibility and features present in RSA Archer 	
• Integrated access control and authentication mechanisms	

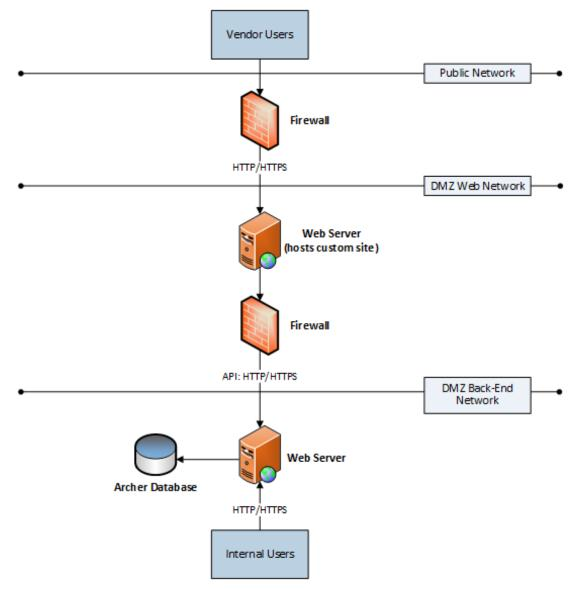
The following diagram illustrates an external vendor interface in a direct mapping in a single environment.



Custom Web Forms

The custom web forms method creates a custom web form that runs on an external Web Server. There is no database back end. When a vendor submits the form, Web Services API sends the data to the internal instance.

Advantages	Disadvantages
 Lightweight Secure; only one open port necessary to allow the external server to communicate with the Web Services API on the internal instance 	 Lacks benefits from the RSA Archer access control Lacks benefits of the RSA Archer feature set Challenging authentication Requires custom integration code Intermediate saves not allowed before final form submission Requires code modifications to change external static form. Requires special provisions for file attachments



The following diagram illustrates an external vendor interface in a custom web forms environment.

Two Separate Environments

The two separate environments method runs two independent RSA Archer environments with separate SQL databases. Vendors interact only with the external instance, and the instance transfers that information to the internal instance of RSA Archer.

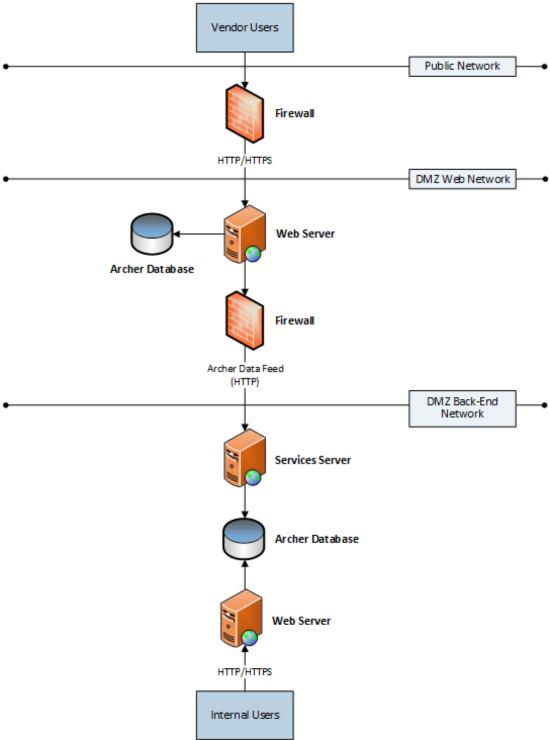
Data transfer methods include:

- Manual data export, import, or both
- Automated submission upon record save
- Scheduled synchronizations

Note: Both automated submission upon record save and scheduled synchronizations require an RSA Professional Services engagement to create the custom data transportation component.

Advantages	Disadvantages
 Highly secure (when using manual data export/import) to reasonably secure (automated submission and scheduled synchronizations require only a single port) 	 Requires custom code for the sync component or a user to manually export/import data Requires more robust external hardware and
• Draft stages available	requires a SQL database
• Benefits from all RSA Archer features	• Requires special provisions for file
• Integrated access control and authentication mechanisms	attachments

The following diagram illustrates an external vendor interface in two separate environments.



Fast Response Time

Some actions require more time than others. For example, viewing a record should be quicker than executing a large search or report, saving a record, or viewing a workspace with numerous report-based iViews.

Increase response time by using higher-end current-generation processors. Disk performance can also play a large role. To improve response times, use separate 15K RPM spindles, solid state drives (SSD), or SSD-cached drives such as FAST Cache.

File Attachments

The number and types of file attachments can impact sizing guidance for the document repository storage location, as indicated in the RSA Archer Control Panel. For more information, see "Designating the File Repository Path for an Instance" in the RSA Archer Control Panel Help.

RSA recommends performing the following two tasks at regular intervals:

- Estimate growth for the next one to three years.
- Utilize multiple Service Servers if there are other factors that also suggest a high services load.
 The following file attachments indexed for keyword search can induce more load on the Services Server:
 - Text
 - o HTML
 - Word files
 - o PDF files

High Availability

High Availability (HA) refers to a system or component that is continuously operational in case of hardware failure. Use HA as a preventative measure against down time in the event of failure. To meet HA requirements, RSA Archer can:

- Deploy on multiple servers
- Use load balancing technology
- Utilize shared Unified Naming Convention (UNC)-accessible storage locations
- Utilize Network Attached Storage (NAS) appliance or clustered file server
- Create shares on one of the participating Services Servers

In addition, you can specify shared, UNC-accessible storage locations for:

- RSA Archer document repository
- Keyword search index files
- Appearance files usually stored in file repositories

RSA recommends the following best practices to ensure HA performance efficiency:

- Deploy duplicate web servers running identical services.
- If your environment leverages the Advanced Workflow (AWF) feature, run the AWF service on each web server. AWF uses port 8000 for HTTP and 8443 for HTTPS.
- Configure a load balancer to manage network traffic between web servers.

Note: The RSA Archer Job Engine is self-balancing, and does not rely on a load balancer to distribute workload. Each Job Engine process periodically queries the database and starts the next job in the queue automatically.

- If available, use a preexisting, highly available Network Attached Storage (NAS) appliance or clustered file server. Store the RSA Archer File Repository and Company Files in this shared location.
- Store search indexes locally, as keyword search index performance slows down if search indexes are stored on the NAS. Instead, create shares on one of the participating Services Servers.

Note: Most components of RSA Archer failover from one server to another automatically when properly load balanced, but flat file search index does not. If you do not use the Elasticsearch feature available in RSA Archer 6.5 or later, you must manually select a new server to run the search index by its DNS name. This option might not meet the requirements for HA. If you choose this option, scale your server vertically.

- For the database tier, use an HA-clustered configuration. HA clusters are groups of computers that support server applications, and are reliable with a minimum amount of down-time. RSA recommends HA clusters due to:
 - Industry prevalence
 - Front-end configuration simplicity
 - Fast automatic fail-over.

You can also use other enterprise-class HA techniques for database recovery, such as activity groups, log shipping, native mirroring, or regular SQL backup and restore. In most situations, you can independently implement SQL Server HA practices in preexisting environments.

For more information, see "High Availability Multiple Server Environment" in Environment Options.

Instrumentation Service

The RSA Archer Instrumentation service and database are shared among all RSA Archer instances of an environment. When enabled, the Instrumentation service generates detailed runtime information about system processes, such as data feeds.

Configure the Instrumentation service to use a different database than RSA Archer Instance Database or Configuration Database, as this keeps processes from competing with each other for database resources.

Job Engine Service

The RSA Archer Job Engine service administers all asynchronous job processing. This is the workhorse of your RSA Archer configuration and runs on the Services Server.

Asynchronous jobs run two tasks that initiate and execute independently.

The Job Engine service processes all asynchronous jobs, including:

- Data feeds
- Findings generation
- Notifications
- Recalculations
- System jobs

Some asynchronous jobs are purely administrative, whereas others are generated by user activity. Use cases that frequently use notifications or calculations generate more asynchronous jobs as the number of users increases.

The following sections describe tasks that you can check on a regular basis to ensure your system is operating at peak potential. These best practices are based upon the size of your environment.

- For All Environments
- For Extra Small to Medium Environments
- For Large and Very Large Environments

Job Engine Service Tasks to Check for All Environments

As your system grows and you need to adjust your Job Server settings, RSA recommends the following general practices regardless of your environment size:

- Add more Memory (RAM), available CPU cores, or both, to improve the performance of:
 - Data Feeds
 - Calculation jobs
 - Large numbers of individual notifications
- Make gradual changes to Job Engine service threads. A thread is the smallest sequence of programmed instructions that can be managed independently by a scheduler. Adding threads can improve system performance. For example, a Job Engine service set for 10 threads can benefit from a higher setting of 12. Observe system performance, and make additional adjustments following the same approach.

Important: Do not change the threads setting from 10 to 20 without first observing the effects of the interim settings.

- Allocate Job Engine service thread settings properly:
 - Thread over-allocation occurs when an increased number of configured Job Engine threads negatively affects job completion and job queue lengths. If average CPU utilization during Job Engine activity is above 80%, decrease the number of configured threads, and consider dedicating another Service Server to the Job Engine service.
 - Thread under-allocation occurs when a very low thread setting creates a sequence of backlogged jobs, causing significant delays until completion. Gradually increase the number of threads, observe system performance, and make additional adjustments following the same approach.
- Dedicate additional Service Servers to the Job Engine to reduce pressure on available resources. You can dedicate a Service Server to a particular type (or several types) of Job Engine activity:
 - For environments dedicating more than one Service Server to the Job Engine service, the
 Discontinue Job Processing option within the RSA Archer Control Panel Job Engine Plug-in
 affects all configured Service Servers in the environment, not just the currently selected one.
 For more information, see "Managing Asynchronous Job Processing" in the RSA Archer
 Control Panel Help.
 - The use of virtualized Service Servers for the Job Engine service is acceptable, so long as
 users configure servers according to best practices, and properly allocate CPU and memory
 resources. For more information, see Virtualization.

Job Engine Service Tasks to Check for Very Small to Medium Environments

For very small to medium environments, the default Job Engine configuration settings provide an adequate degree of asynchronous job throughput and acceptable job queue length. RSA recommends the following best practices to further improve performance:

- Configure smaller RSA Archer environments with less intensive workloads with the Job Engine service running on the same server as the Web platform components.
- Adjust Job Engine threads:
 - o For unconstrained Job Engine CPU and Memory resources, increase the Job Engine threads.
 - o For overwhelmed Job Engine CPU and Memory resources, decrease the Job Engine threads

Job Engine Service Tasks to Check for Large and Very Large Environments

For large scale RSA Archer environments, improve performance by modifying the default Job Engine service settings:

- Separate the Job Engine service from the Web Application component.
- Give the Job Engine service a dedicated Services Server.
- Dedicate one Services Server to particular Job Engine activities, such as offline access functionality.

No Impact Factors

The following factors have no impact on RSA Archer performance:

- APIs
- Inline Editing
- IP Whitelist

APIs

An Application Programming Interface (API) is a mechanism for loading data into RSA Archer. RSA Archer employs a few different APIs:

Web Services API

The Web Services API is ideal for operating on smaller hardware, and designed for transactional integrations with other systems. However, during a single bulk load, RSA recommends using a data feed for 30% increased performance speed.

The BCM Mobile application communicates with the main RSA Archer environment through the Web Services API. BCM Mobile has no Job Engine jobs associated with it.

RESTful API

The RESTful API call loads records one at a time, but loops these calls in such a way as to load very large quantities of data quickly. The RESTful API is called through any RSA Archer Web Servers in a given deployment. It has a minimal effect on other users accessing the system at the same time, save for normal behavior around recalculations.

Content API

The Content API acts as a translation layer that takes RSA Archer Metadata and Content and converts them into logical entities so that those entities can be consumed in the same way that they are by users in the RSA Archer UI.

Inline Editing

Inline editing enables users to make changes to data content directly from search pages. Inline editing can have a minor to moderate impact on RSA Archer performance, depending upon how many fields underlying search pages return, and whether Expand All is enabled.

IP Whitelist

The IP Whitelist feature enables the RSA Archer administrator to limit access to RSA Archer to a specific list of known IP addresses.

Offline Access

The Offline Access feature can have a moderate to heavy performance impact on data synchronization between RSA Archer and remote devices. The degree of impact for this feature depends on:

- The complexity of the applications subject to synchronization
- The volume of content data within the synced applications
- The number of concurrent users engaged in the synchronization process

Offline Access uses the RESTful API and RSA Archer Job Engine service for incoming and outgoing synchronization processes. Environments experiencing heavy Offline Access usage benefit from using a Services Server dedicated to the Job Engine service.

Peak User Load

User load is critical to properly sizing the environment. Size your deployment with the expected peak user loads in mind.

Sizing metrics provided in this guide assume that all users are logged in with an active session, and performing basic actions such as:

- · Adding new content
- Updating existing content
- Viewing dashboards and iViews
- Browsing reports

Certain user actions are more intensive than others. For example, view, edit, and save activities cause less impact on system resources than browsing workspaces and dashboards.

If you encounter performance issues, monitor the performance of RSA Archer during the peak user loads, and consider adding system resources to the Services Server.

Transactional Density

Transactional density is a variable factor that affects the performance of your RSA Archer deployment. The average number of concurrent users divided by the average delay between the actions each user performs in the RSA Archer web application equals the transactional density for your environment. While services and browser components also affect performance measurements, most user interactions with the RSA Archer Platform take place over an HTTP GET/POST paradigm, so it is important to consider the implications of this paradigm when simulating load during performance testing.

With some exceptions, a user who is logged into the user interface but not actively performing actions does not generate load on the web server. For example, there is no performance impact while a user reads a page that has already loaded or while the user types into the fields on a page. Creating user sessions and reserving memory for each session generates some overhead on the web server. However, this load applies concurrently to the RSA Archer Platform only when users send traffic over the network, such as by clicking Save to commit changes on a page or by entering data in a field that triggers a Data Driven Event (DDE).

When testing performance in your existing RSA Archer deployment, or determining hardware requirements when planning a new deployment, RSA recommends estimating transactional density using predictable values, such as a set number of users that perform a series of defined tasks repeatedly and at a specific frequency. This method creates an artificially high transactional density, because real world users typically pause while inputting data or take breaks between performing tasks.

Using this recommended evaluation method, the performance metrics captured for an environment with 200 concurrent users and a 10 second average delay between actions are approximately equivalent to metrics for 1000 concurrent users with a 50 second average delay.

Record Count

Record count refers to the amount of data in an environment. Record count is critical to consider when sizing the environment.

RSA recommends checking your record count at regular intervals. Keep the short-term and long-term growth in perspective. If you anticipate a high influx of data, consider scaling up RSA Archer Databases and RSA Archer Web Servers. Environments with more records than planned run into processing issues.

For more information on determining environment size based on record counts, see Chapter 2: Sizing Guidelines.

Relationship Visualization

The Relationship Visualization feature provides the ability to display content relationships by means of an image or graphic. This feature can have a minor impact on Web Application performance, and a minor to moderate impact on overall configuration performance.

Retrieval and render time for visualized data depends on the amount of related data associated with the element being visualized.

For the best user experience, use an up-to-date and fully supported web browser. For more information on proper browser usage, see Browser Choice.

RSA Archer Mobile

The RSA Archer Mobile application communicates with the main RSA Archer environment through the RSA Archer RESTful API, which is accessed by any of the Web Servers in a deployment. This enables a significant number of users for mobile off the main web server without any noticeable impact on the other users of the system.

Mobile-enabled users syncing content with their devices can cause load on the system in two places:

- Communicating with the Web Server over the API
- Processing of tasks related to preparing the data for downward sync in the RSA Archer Job Engine service.

RSA recommends completing the following tasks at regular intervals:

- During the busiest times of user activity, check how many users are active. Performance degradation occurs when over 100 users simultaneously sync data. To increase performance, add more Web Servers.
- During large rollout of the mobile application, allocate a separate Web Server to act as the API endpoint.

Environments with very busy Service Servers dedicated to the Job Engine should assess whether this may negatively impact their user's experience, due to the dependency for downward sync on the Job Engine. To increase performance, add more Services Servers dedicated to the Job Engine.

Virtualization

Virtualization creates a virtual, rather than actual, version of an operating system, a server, a storage device, or a network resource.

RSA recommends completing the following tasks at regular intervals:

- Follow accepted IT industry best practices for configuring, monitoring, and maintaining virtual servers.
- Keep the allocation of your virtual machine (VM) host below 100% of its physical capacity.
- Leave at least 20% of the underlying host machine's physical capacity available to absorb usage spikes.
- Use at least 24 GB RAM on dedicated VM host hardware for a large environment configuration. If your virtual environment configuration does not support 24 GB RAM, consider adding more VMs to compensate the physical system configuration requirements.
- Set resource reservations for processor and memory to ensure availability for the VMs running RSA Archer. Adjust these reservations later to tune performance.

RSA recommends completing the following tasks if your environment is failing:

- Employ multiple processor cores for the Web Server. Microsoft Hyper-V and VMware vSphere
 products can support four or more virtual processors in guest mode, but default to one. RSA
 recommends adding at least one virtual processor to the default (for a total of two or more), due to
 multithreading in RSA Archer and thread pooling by running under ASP.NET. For more
 information on threading, see Job Engine Service.
- Dedicate spindles or a storage area network (SAN) to lessen the likelihood of disk or input/output contention issues.

Performance Testing Guidelines

RSA recommends using the following guidelines to construct effective performance tests for the RSA Archer Platform:

- When adding new content to an application, consider the anticipated number of records that will be added each year in your production environment. Performance tests can generate more activity in an application over several minutes than would typically occur in a year of use in production.
- Consider how a real user will work when using an application. Specifically:
 - Users do not typically log in, perform a single transaction, and then immediately log out. Tests should simulate multiple actions during each login session, over a set period of time.
 - All users in a production environment do not typically log in simultaneously. Tests should simulate multiple user logins spread across a realistic period of time.
 - Users typically require time to think between the sub-steps of an operation. Tests should simulate realistic delays between steps in each operation, such as between a lookup action and the selection of a returned value.
 - Users typically do not perform a Save operation after modifying each individual field in an application or a questionnaire. Tests should simulate Save operations spread across a realistic period of time.
 - Consider the flow of the application when designing a load test. For example, executing a Save
 and Close operation for a content record will return the user to the search page from which the
 record was opened or added, and execute the search again. Tests should simulate whether
 users would typically execute another search from the page, or continue to work with the
 current search results.
 - Consider whether references to related records in an application will be spread across a range of records, or whether they will all reference the same record. Tests should simulate references to related records as they will likely exist in your production deployment.

Use Case Design Best Practices

When designing applications in RSA Archer, administrators should be aware of the impact design decisions can have on the end-user experience. Rather than limit the user, RSA Archer can support highly complicated use case designs, keeping in mind there may be a trade-off in terms of end-user experience.

As a general rule the following choices may lead to degraded performance:

- Allowing N-tier searches over five or more levels
- Returning or exporting over 10,000 records
- Using more than seven filters in a report

- Displaying more than 500 fields in an application or questionnaire
- Displaying more than 10 root tabs, or 20 child tabs in an application or questionnaire
- Implementing more than 100 Data Driven Events (or more than 25 Apply Conditional Layout Data Driven Events) in an application or questionnaire
- Using more than 10 record permissions fields in an application or using more than 20 inherited record permission rules
- Allowing cross-reference or history log display grids to display every record slows load times in certain records
- Setting cross-reference fields on records to return more than 20 fields or more than 500 records slows the record lookup process
- In general, avoid placing a history log field on the cross-reference side of any relationship containing large numbers of records; a better choice is on the related record side
- Adding Text Area Fields to application or questionnaire slows page load times

In isolation any of these options may be the right approach, but administrators should be aware of the implications.